

Welcome to Hairy Reading

Hairy Reading is a complete Structured Literacy program for children aged 4-6 years. It includes lesson plans, printable group games, worksheets and an individualized, interactive digital program that will assess, guide students through their learning and report upon progress.



Structured Literacy

Developing fluent reading requires more than just phonics. Structured Literacy advances systematically, beginning with phonemic awareness, then decoding skills, spelling, reading fluency, vocabulary and comprehension. Hairy Reading follows the Science of Reading so you can be confident that the resources are aligned to academic research with enhanced linguistic strategies including orthographic mapping.







Getting Started



1. The first time Hairy Reading is played a short video explains the quest to free frozen Yetis and Hairies.

Choose your hairy



2. Students choose the color of their Hairy character. To swap colors, tap on the Hairy in the middle of the island.



Assessment

3. Everyone starts by taking an assessment called the Cookie Challenge that will set a baseline result for all future progress.

There are 4 assessment games designed to place students at an appropriate level.

1. Knowledge of letter sounds



2. Blending phonemes (nonsense words)





The Home Screen

This helpful yeti guides students through the program and explains how to play the games. 3. Rhyming (pictures)



4. Elision. Identify the word that remains after removing one of its phonemes.

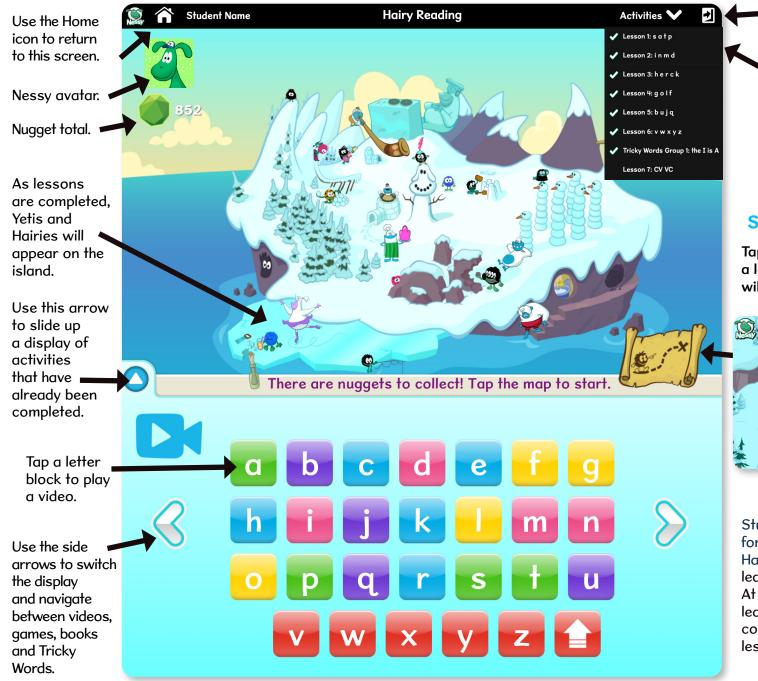






Finding Your Way Around

After completing the Cookie Challenge students return to the island.



Use the exit icon to log out and end the current learning session.

Use the Activities arrow to open a list of every lesson. Tap a row to play the activity again. Check marks show the lessons which have been completed.

Start a Learning Journey

Tap the map in the corner to start a learning journey. Each nugget will launch an activity.



Collect the nuggets

Students use a computer or tablet for their individualized time on the Hairy Reading program. The daily learning journey is 15-20 minutes. At the end, if they wish to continue learning, there is an option to continue to the next journey in the lesson.





Structured and Systematic Learning Development

Each lesson is divided into daily learning journeys.

A journey will usually start with an activity to develop sound discrimination.



Tap the question mark button and the yeti helper will show you how to play the game.

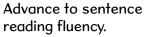
Your Hairy character walks along the path collecting nuggets. Each nugget launches a learning activity.

> Watch a video that links the phoneme to the grapheme.

Read decodable books for comprehension and vocabulary.



At the end of a lesson, crack the ice cube to collect a yeti.





Practice reading fluency.



Blend a small group of letters into a word.



If a child cannot complete a daily journey, the program will automatically save and continue next time they log in.

A phoneme is the sound made by a letter.

apple

Nessy

A grapheme is the letter shape that represents the sound.

Q

Learn to form

the grapheme.



4



Monitoring Progress

Recent activity



This report records the time that a student has spent logged in and which activities they completed during the session.

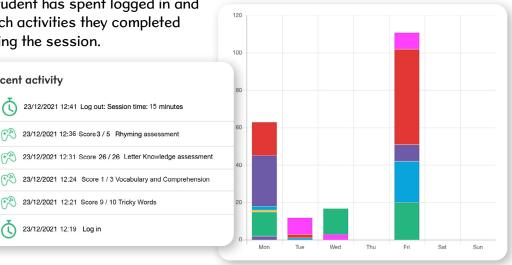
23/12/2021 12:41 Log out: Session time: 15 minutes

23/12/2021 12:36 Score3 / 5 Rhyming assessment

23/12/2021 12:21 Score 9 / 10 Tricky Words

23/12/2021 12:19 Log in

A graph shows time using the program over the last week. Colors show where learning has been focused.



Completed Objectives

A record of completed lessons and learning objectives.

Assessment 1 (Baseline)	1	04/01/2022
Lesson 1	1	
s	1	04/01/2022
а	1	04/01/2022
t	1	05/01/2022
p	1	06/01/2022
Lesson 2		
L	1	07/01/2022
n		
m		
d		
Lesson 3		
h		
e		
r		



At the Log In screen, select 'Admin & Reports' then select 'Find Student'. Tap on the Hairy Reading icon.

& Login to Admin & Reports

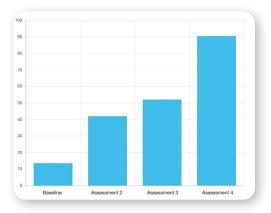


Check the learning objectives the student is working on and make changes.

Assessment results show progress over time. When an assessment has not yet been completed the result will be grayed out.







Words Learned

 \bigcirc

A record of all the words the student has learned.

					Words Learn	
Search fe	or a word	Total	words: 8	This week: 4	Today:	2

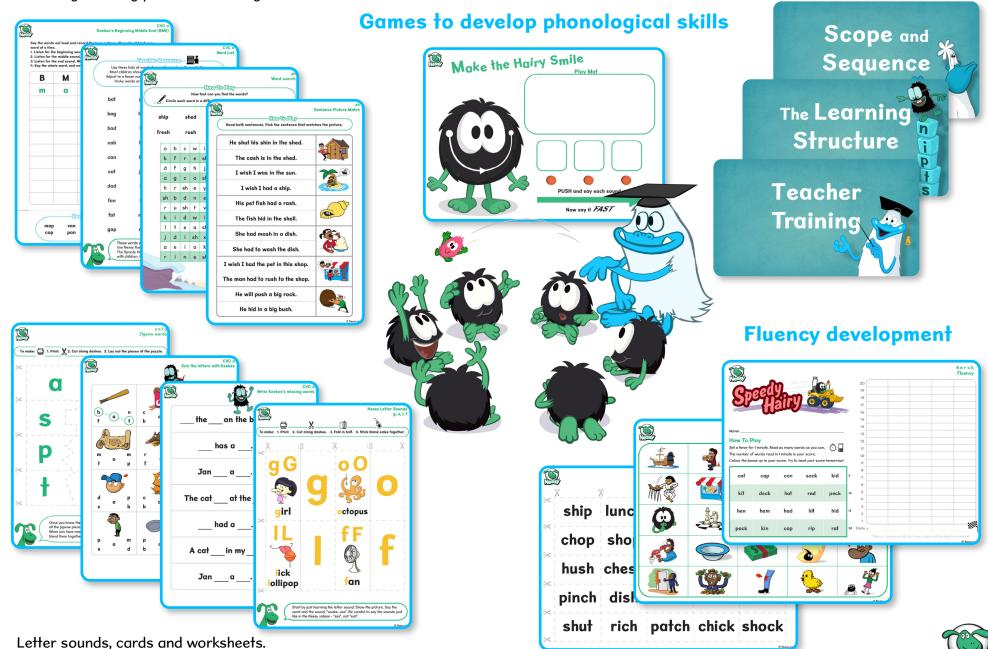


Classroom Resources

Training Videos

6

The Admin area has a library of resources including teaching plans and training videos.





Interactive Learning Activities



Decodable books

Videos to explain rules

2

Learn SYLLABLES











Blending



Vocabulary





Blending



Sentence reading







Fluency





Onset and rime

